



# Kids Activity Sheets

Nature, Animals and the Outdoors






## Morrisons The Outdoors Crossword

Can you solve the crossword by using the description and putting each word from the word bank into the blank boxes? Each word can only be used **once**.

#### **WORD BANK**

Snail, Leaves, Flower, Hedgehog, Frog, Grass, Birds, Clouds, Bees, Trees, Lawnmower. Pond



- 3. White and fluffy
- 6. These creatures help to make honey
- 7. A pretty plant that grows from the ground
- 8. You can sometimes hear them singing in the trees
- 9. A prickly animal found in the garden at night
- 10. They fall from trees in the Autumn

#### **DOWN**

- 1. The green stuff that covers the floor of your garden
- 2. Birds sometimes build their nests in these
- 4. Use this to cut your grass
- 5. A slow crawling creature with a shell
- 7. A jumping animal that lives in a pond





Do you know what type of flower is in the picture? Do you know what the flower needs to make it grow?







## Morrisons Animal Wordsearch

Can you find all of the hidden animals in the wordsearch?

RNPQCNZUCOCNLDC UGNARO 0 B F ERZY D P O SBHA PC T B U R G I PI D N Ε AT Ι LRANEG I JKG X N T RVAN I N HPYG DZH G 0 RI PUXDVZ CA T EAOS I P Е A R I B LN CDEEX J 0 0 K OHLBTBGPGEBCVVD

BEAR
CAT
CROCODILE
DOG
DRAGON
ELEPHANT
GORILLA
HORSE

KANGAROO
LIZARD
ORANGUTAN
PENGUIN
RABBIT
RHINOCEROS
TORTOISE
ZEBRA






Can you find something in your garden or in the park which matches these colours?

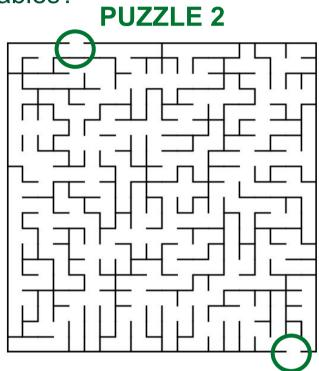




### Morrisons Maze Puzzle


Can you make your way through each maze to pick the fruit and vegetables?



















### **Animal Alphabet Challenge**

Can you come up with an animal for each of the vowels in the alphabet?



**Activities** 



### Morrisons Funky Bug Plates

It's time to get creative with a bug-tastic craft activity.

Remember to make sure an adult does any tricky cutting out and children are supervised.

### You will need:

- Paper plates of different sizes if possible
- Coloured card
- Scissors
- Glue
- Pipe cleaners
- Tissue paper



### **Instructions:**

To make a butterfly shape, stick four smaller plates around a larger plate to create wings.

Next, it's time to get creative! Layer discs of different coloured paper, crumple up tissue paper into stripes, add eyelashes, lips or whatever patterns you wish to your funky bug plate.

You can use coloured pipe cleaners to create the bug's antenna.

